

Release Highlights 2.5.02

Rapattoni *Magic*-Cloud AMS 2.5.02 is coming soon! This exciting new version will give your association access to the enhancements listed below as well as a number of maintenance updates.

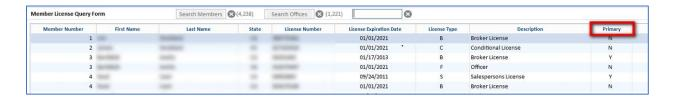
<u>CLICK HERE</u> to watch a short video of the new enhancements/features included in this release!

The following enhancements have been implemented in version 2.5.02:

- NEW! Member License Query Form for Reporting & Exporting Additional License Information
- NEW! Notes Query Form for Reporting & Exporting Member/Office Notes
- NEW! Delete Expired Credit Cards Utility for Deleting & Exporting Expired Credit Card Data
- UPDATE! Member Portal: Updated Calendar Display for Class/Event Wait List
- NEW! Member Portal: New Option to Hide Balance Due Widget

NEW! Member License Query Form for Reporting & Exporting Additional License Information

A new Member License Query Form has been added to Cloud AMS, allowing you to report and export additional license information. Included on this form is a new "Primary" field indicating if the member has a primary license number. When the "Primary" field is set to N (No), the data provided represents additional licenses.



NEW! Notes Query Form for Reporting & Exporting Member/Office Notes Information

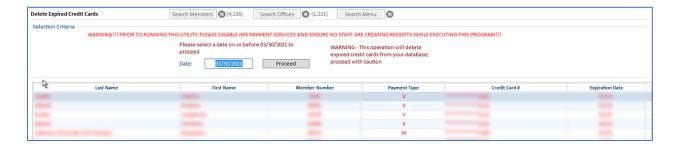
A new Notes Query Form has been added to Cloud AMS, allowing you to report and export member and office note information. Included on this form is a new "Member Office Number" field that represents the member (M) or office (O) depending on the record type.

Notes Query Form Sear			embers (4,239)	Search Offices	(1,221)	Search Menu	8
Record Type	Member Office Number	Note Code	Note Text				
M	2700	MEM	Married part (M)	feel has a feet	-	modern for 1884.	Name to a N
M	1000	IBIO	for a representation from	agreement makes	made to help a	n bei yes deser	risms (st
0		ACTG	and shad for arrangen	mark halled that	bed reporting	promote process.	-
0	-	OFFN	tempty Sollen Nove	Rody & Poperty	CONTRACTOR OF		

NEW! Delete Expired Credit Cards Utility for Deleting & Exporting Expired Credit Card Data

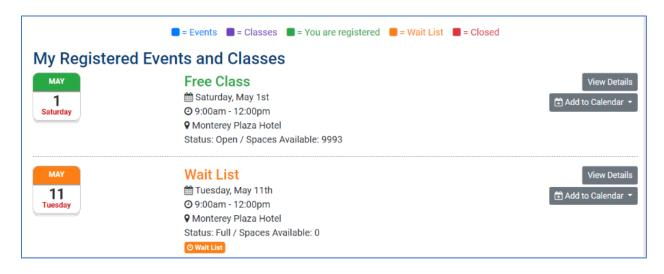
The new Delete Expired Credit Cards utility allows you to delete multiple expired credit cards simultaneously. Simply search for the expired credit cards using the date field on the form and click the "Proceed" button. You will receive a confirmation message verifying that you want to permanently delete all credit cards up to the date you selected. Once completed, an excel spreadsheet will automatically display containing all exported credit card data that was deleted.

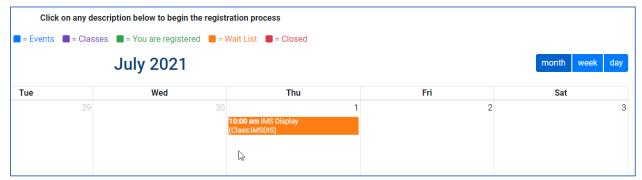
Please note that you are only able to delete credit cards with expiration dates up to the last day of the prior month. You will receive an error message if you attempt to delete a credit card with an expiration date in the current month or with a future expiration date.



UPDATE! Member Portal: Updated Calendar Display for Class/Event Wait List Status

The calendar and Member Portal home page have been updated to show a new orange color and icon under the "My Registered Events and Classes" section, designating classes and events for which the user is on the Wait List.





NEW! Member Portal: New Option to Hide Balance Due Widget

A new option has been added to the Member Portal Balance Due widget allowing you to remove the widget from the home page display.

If you would like to disable the Balance Due widget on the Member Portal home page, please contact AMS Support.

As always, if you have any questions on these features or any other programs or processes in Rapattoni *Magic*-Cloud AMS, please don't hesitate to reach out to our support team at 1-866-730-7115 or via email to support@rapattoni.com.

Rapattoni *Magic*-Cloud AMS Maintenance Report 2.5.02

This report is designed to inform Cloud AMS key contacts of software maintenance items. Please note that this report may not be a complete list and that items affecting only one Cloud AMS customer may not be included in this report.

The following maintenance items have been implemented in version 2.5.02.

Accounting

- Default Billing Address for Credit Cards. Previously, when attempting to add or modify
 a new credit card, the system would automatically save the address for the card using
 data from the Preferred Mailing Address field instead of the default Home Address field.
 For existing credit cards, the system would also revert the credit card address
 information back to the Preferred Mailing Address after being modified. These issues
 have been fixed and the system now saves new credit cards using the default Home
 Address field and retains address data for existing credit cards as intended.
- Month End "Journal Entry Export" Form Re-Design. Previously, users would designate a file path to save exported files to a specified location on their workstation using the Directory field on the Journal Entry Export form. With this update, the Directory field has been removed and the system will now open the user-specified file type when exporting data for you to save to your workstation.

Committees

Committees Form. The Committees Form by Committee has been updated so that the
"Primary Association" field now displays as "Association" instead, allowing members
that belong to secondary associations to display in the field for export purposes and
broadcast emails.

Events & Education

Classes & Events ID Field. When creating a new class or event with spaces in the ID field, the Class/Event Description and Registration Description would not display properly. This issue has been resolved and users are now able to enter spaces in the class and event ID fields.

Member Portal

- Classes/Events Payment Information Display. The unnecessary "Office ID" and "Select an office" fields have been removed from the Payment Information page of the Member Portal.
- **Fields Re-Added to Class Details Page.** Following a previous upgrade, detailed class and course information including course credits, format, instructor information, etc., was removed from the Member Portal's Class Detail and Class Registration pages. This issue has been resolved and the information now displays.